


# The Essentials of Academic Writing for International Students

**Stephen Bailey** 

**Second Edition** 



### Praise for Academic Writing: A Handbook for International Students

Academic Writing is organized in a way that makes sense for teaching writing skills. The content covers a diverse body of samples from various fields, so it works wonderfully for my undergrad or graduate students. I especially like the section on common language errors, which includes extra practice for students; there is a good balance between writing instruction and discrete skill practice. It isn't easy to find a text that addresses plagiarism in a way that is clear for students to understand, and this text does the job!

Ixchell Reyes, University of Southern California, USA

This book is an excellent example of inclusive teaching. It is aimed primarily at international students, but reaches further, as it is equally useful for British students and students who come from a more practice-focused background. It is also a strong companion to books on research methods that need a solid basis for academic skills. The clear structure, accessible content, and well thought through activities in this book, all give students the confidence to write effective academic work without the fear of breaking rules of plagiarism or academic malpractice. This is the book I recommend to all my students at the beginning of each academic year, independent of the subject I teach and the composition of my cohort.

Maria Lonsdale, University of Leeds, UK

Academic Writing is simply organised, allowing ease of access for beginner writers and specifically introducing them to the language needed to enter the conversations on academic writing.

**Djuddah Leijen**, University of Tartu, Estonia

The fifth edition of *Academic Writing* includes many new features which are extremely useful for all university students who are inexperienced in writing for academic purposes. The book provides both information on important aspects of academic writing and practice exercises which all students will find invaluable. It is a useful book for anyone who is new to writing for academic purposes, regardless of her level of proficiency in English.

Radhika Jaidev, Singapore Institute of Technology, Singapore

An excellent book that, although aimed at international students, would also benefit UK students who come from a more practice-focused background. Study skills tutors can use it to strengthen particular issues or areas of study that students might be struggling with.

Jan Beechey, Dyslexia Review

#### Praise for Academic Writing for International Students of Business and Economics

The book provides insight into writing quality and can be used in person or online by teachers or learners studying on their own. It is clear, accessible, objective, and user friendly, with a glossary, answer keys, and index, which can support autonomous, independent learning. Thus, the book provides several insights into the fundamental principles behind the art of writing, I highly recommend this volume, particularly to international students whose responsibilities include academic writing in business and economics.

Maria Claudia Nunes Delfino, JALT Journal

#### Praise for Academic Writing for University Students

This volume provides an accessible and thorough introduction to academic writing, with content relevant to students across a wide range of disciplines.

Benjamin Kooyman, The Australian National University, Australia

# The Essentials of Academic Writing for International Students

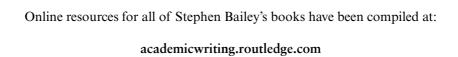
Written to help international students write essays and reports for their English-language university courses, this key title covers the essentials needed to achieve academic writing success. An easy-to-follow course that builds writing confidence and can be used both in the classroom and for self-study, this second edition has been thoroughly revised and updated to contain relevant examples, explanations and exercises.

Split into two key areas, the first part explains and demonstrates every stage of essay writing, from choosing the best sources, reading and note-making, through to referencing and proof-reading. The second part explores key areas such as academic vocabulary and punctuation and is organised alphabetically for easy reference. A progress check at the end of each part allows students to assess their learning. All units are fully cross-referenced, and a complete set of answers to the practice exercises is included. There is also additional online support material available including a full set of teaching notes, more challenging exercises, revision material and links to other sources as well as interactive quizzes and videos to help develop knowledge. Additional features of the book include:

- Use of authentic academic texts from a wide range of disciplines
- Designed for self-study as well as classroom use
- Useful at both undergraduate and postgraduate level
- Fully updated, with sections on using electronic sources

All international students wanting to maximise their academic potential will find this practical, concise and easy-to-use book an invaluable guide to writing in English for their degree courses.

Stephen Bailey taught English for Academic Purposes at the University of Nottingham, UK. Previously he taught in Barcelona, Tokyo, Johor Bahru and Prague. His other books include Academic Writing, A Handbook for International Students, Academic Writing for International Students of Business and Economics and Academic Writing for University Students, all published by Routledge.



# The Essentials of Academic Writing for International Students

Second Edition

Stephen Bailey



Designed cover image: © Getty Images

Second edition published 2024

by Routledge

4 Park Square, Milton Park, Abingdon, Oxon, OX14 4RN

and by Routledge 605 Third Avenue, New York, NY 10158

Routledge is an imprint of the Taylor & Francis Group, an informa business

© 2024 Stephen Bailey

The right of Stephen Bailey to be identified as author of this work has been asserted in accordance with sections 77 and 78 of the Copyright, Designs and Patents Act 1988.

All rights reserved. No part of this book may be reprinted or reproduced or utilised in any form or by any electronic, mechanical, or other means, now known or hereafter invented, including photocopying and recording, or in any information storage or retrieval system, without permission in writing from the publishers.

*Trademark notice:* Product or corporate names may be trademarks or registered trademarks, and are used only for identification and explanation without intent to infringe.

First edition published by Routledge 2015

British Library Cataloguing-in-Publication Data

A catalogue record for this book is available from the British Library

ISBN: 978-1-032-72173-6 (hbk) ISBN: 978-1-032-72170-5 (pbk) ISBN: 978-1-032-72172-9 (ebk)

DOI: 10.4324/9781032721729

Typeset in Times New Roman

by SPi Technologies India Pvt Ltd (Straive)

Access the Instructor and Student Resources: https://academicwriting.routledge.com/

# **Contents**

	4	4cknowledgements	xiv
	Ì	Introduction	XV
	2	Academic Writing Quiz	xvii
Part The		riting Process and Writing Skills	1
	Th	e Writing Process Diagram	2
1.1	Th	e Writing Process: Writing Basics	3
	1 2 3 4 5	Why do we write? What makes academic writing different from other writing genres? Common types of academic writing The format of written assignments Common text features	3 4 5 5 7
	6 7	Writing clear sentences Writing in paragraphs	7 9
	Wı	iting Skills: Approaches to Vocabulary	10
	11	Vocabulary issues Dealing with new vocabulary Confusing pairs Words and phrases from other languages Practice	10 10 11 12 13
1.2	Th	e Writing Process: Understanding Essay Questions	15
	1 2 3 4 5 6	The planning process Analysing essay questions Practice A Brainstorming Essay length Outlines/plans	15 16 17 17 18 18

	Wı	riting Skills: Showing Cause and Effect	20
	7	Causes and effects	20
	8	The language of cause and effect	20
	9	Practice B	21
	10	Practice C	22
	11	Practice D	23
	12	Practice E	23
1.3	Th	e Writing Process: Reading: Finding Suitable Sources	25
	1	Types of text	25
	2	Academic resources	26
	3	Assessing texts	27
	4	Using reading lists	28
	5	Searching library catalogues	29
	6	Using library websites to search journals and bibliographic databases	30
	7	Reading abstracts	31
	Wı	riting Skills: Understanding Prefixes and Suffixes	32
	8	How prefixes and suffixes work	32
	9	Prefixes	32
	10	Practice A	34
	11	Suffixes	34
	12	Practice B	35
	13	Practice C	35
1.4	Th	e Writing Process: Reading: Developing Critical Approaches	37
	1	Reading methods	37
	2	Assessing text features	38
	3	Fact and opinion	38
	4	Assessing internet sources critically	40
	5	Critical thinking	41
	Wı	riting Skills: Argument and Discussion	43
	6	Discussion vocabulary	43
	7	Organisation	44
	8	Practice A	45
	9	The language of discussion	45
	10	Argument and counter-argument	45
	11	Practice B	46
	12	Providing evidence	47
1.5	The	e Writing Process: Finding Key Points and Note-making	49
	1	Why make notes?	49
	2	Finding key points	49

		Contents ix
	3 Finding relevant points	50
	4 Practice A	51
	5 Effective note-making	53
	6 Practice B	53
	Writing Skills: Using Abbreviations	54
	7 Types of abbreviations	54
	8 Common academic abbreviations	54
	9 Abbreviations in writing	55
	10 Practice C	55
1.6	The Writing Process: Summarising and Paraphrasing	57
	1 What makes a good summary?	57
	2 Stages of summarising	58
	3 Practice A	58
	4 Practice B	59
	5 Paraphrasing	61
	6 Practice C	61
	7 Techniques for paraphrasing 8 Practice D	62
		63
	Writing Skills: Finding Synonyms	64
	9 How synonyms work	64
	10 Common synonyms in academic writing	65
	11 Practice E	66
	12 Practice F	66
1.7	The Writing Process: References and Quotations	67
	1 Why give references?	67
	2 Citations and references	68
	3 Referencing systems	68
	4 Using quotations	69
	5 Abbreviations in citations	71
	6 Secondary references 7 Internet references	71
	<ul><li>7 Internet references</li><li>8 Organising the list of references</li></ul>	71 72
	Writing Skills: Using Verbs of Reference	75
	9 Reference verbs	75
	10 Practice	76
1.8	The Writing Process: Avoiding Plagiarism	77
	1 What is plagiarism?	77
	2 Basic plagiarism	78
	3 Degrees of plagiarism	78

	4	Avoiding plagiarism by summarising and paraphrasing	79
	5	Avoiding plagiarism by developing good study habits	80
	6	Practice A	81
	Wı	iting Skills: Giving Examples	82
	7	Introducing examples	82
	8	Phrases to introduce examples	83
	9	Practice B	84
	10	Restatement	84
1.9	The	e Writing Process: Contrasting Sources	86
	1	Referring to sources	86
	2	Practice A	87
	3	Balancing different sources	88
	4	Practice B	88
	Wr	iting Skills: Providing Cohesion	91
	5	Reference words	91
	6	Practice C	91
	7	Preventing confusion	92
	8	Practice D	92
	9	Practice E	93
1.10	The	e Writing Process: Organising Paragraphs	94
	1	Paragraph structure	94
	2	Practice A	95
	3	Practice B	96
	4 5	Introducing paragraphs and linking them together Practice C	96 97
		riting Skills: Using Conjunctions	99
	6	How conjunctions work	99
	7 8	Types of conjunctions Common conjunctions	99 101
	9	Practice D	101
		Confusing conjunctions	101
	11		102
1.11	The	e Writing Process: Introductions and Conclusions	103
	1	Introduction components	103
	2	Introduction structure	104
	3	Opening sentences	106
	4	Conclusions	107
	5	Practice A	107

	Writing Skills: Givin	g Definitions	108
	6 Simple definitions		108
	7 Category words		108
	8 Complex definition	าร	109
	9 Practice B		110
1.12	The Writing Process	: Editing and Proofreading	111
	1 Editing		111
	2 Practice A		112
	3 Practice B		113
	4 Proofreading		113
	5 Practice C		114
	6 Practice D		114
	7 Practice E		115
	Writing Skills: Acad	emic Style	116
	8 Components of ac	cademic style	116
	9 Guidelines		117
	10 Practice F		118
	11 Avoiding repetition	-	118
	12 Varying sentence I	_	119
	13 The use of caution	1	121
	14 Practice G		121
Test	Your Progress A		123
Par	t 2		
Ele	ments of Writing		127
2.1	Academic Vocabular	y: Nouns and Adjectives	129
	1 Introduction		129
	2 Nouns		129
	3 Using nouns and a	adjectives	131
	4 Academic adjectiv	/es	132
	5 Practice A		133
	6 Practice B		133
2.2	Academic Vocabular	y: Verbs and Adverbs	134
	1 Understanding ma	ain verbs	134
	2 Common academ		135
	3 Using adverbs		137
	4 Practice		138

2.3	<b>Definite Articles</b>	139
	1 Use of articles	139
	2 Using definite articles	139
	3 Practice A	140
	4 Practice B	141
2.4	Generalisations	142
	1 Using generalisations	142
	2 Structure	143
	3 Practice A	143
	4 Building on generalisations	144
	5 Practice B	144
2.5	Comparisons	146
	1 Comparison structures	146
	2 Practice A	147
	3 Using superlatives	148
	4 Forms of comparison	148
	5 Practice B	148
	6 Practice C	149
	7 Practice D	150
2.6	Numbers	151
	1 The language of numbers	151
	2 Percentages	152
	3 Further numerical phrases	152
	4 Practice A	153
	5 Practice B	154
2.7	Passives	156
	1 Active and passive	156
	2 Structure	157
	3 Use of the passive	157
	4 Adverbs with passives	158
	5 Practice	159
2.8	Prepositions	160
	1 Using prepositions	160
	2 Practice A	161
	3 Prepositions and nouns	161
	4 Prepositions in phrases	162
	5 Prepositions of place and time	162
	6 Verbs and prepositions	162

2.9	Pu	nctuation	164
	1	Capital letters	164
	2	Apostrophes (')	165
	3	Full stops (.) [US: period]	165
	4	Commas (,)	166
	5	Semi-colons (;)	166
	6	Colons (:)	167
	7	Quotations marks/inverted commas (" "/ ' ')	167
	8	Others	168
	9	Practice A	168
	10	Practice B	169
2.10	Sin	ngular or Plural?	170
	1	Five difficult areas	170
	2	Group phrases	171
	3	Uncountable nouns	172
	4	Practice A	173
	5	Practice B	173
2.11	Tir	me Markers	174
	1	How time markers are used	174
	2	Practice A	175
	3	Tenses	175
	4	Practice B	175
2.12	Vis	sual Information	177
	1	Types of visuals	177
	2	The language of change	179
	3	Describing visuals	180
	4	Labelling visuals	181
	5	Practice	181
Test	You	r Progress B	182
		Answers	186
		References	230
	i	Index	231

# **Acknowledgements**

I would like thank the students I have taught over the years, on Academic Writing courses both in Britain and abroad. Whatever their career choices – Law, Medicine, Engineering or Business – learning to write for academia is a challenging proposition. But it is their enthusiasm and interest that have motivated me to develop these materials and so have been the inspiration for this book.

## Introduction

This second edition of *The Essentials of Academic Writing for International Students* has been written to help students who are not native speakers of English with their written academic work. The course can be used by both undergraduate and postgraduate students, since in either case their written work has the same requirements: to be objective, accurate, precise and fully referenced.

The course is designed to be used in a variety of learning situations: with a teacher in the classroom, on full-time or part-time language courses, or by students studying on their own.

Teachers do not expect international students to write perfect English, but students should consider that their academic course, at any level, provides an ideal chance to develop their writing skills, not only for academic success but also for their future career.

The book is divided into two parts:

Part	Topic	Main Application
1	The Writing Process and Writing Skills	Classroom use
2	Elements of Writing	Classroom use, self-study and reference

Part 1 is a step-by-step guide to the whole process of academic writing, in 12 units. Each stage of the process is linked to a key writing skill, for example Unit 6 on summarising and paraphrasing links this with finding synonyms. Each unit contains practice exercises, and an answer key to these is included at the end of the book. The emphasis throughout is on simple explanation and maximum student involvement through writing.

**Part 2** consists of 12 units that explain key areas for writing accuracy such as academic vocabulary, using numbers and punctuation. These units can be used in conjunction with Part 1 or for self-study and reference, when required.

Note that *The Essentials of Academic Writing for International Students* uses authentic reading texts from a variety of disciplines (e.g. medicine, politics, law, engineering) that were selected to be of general interest.

### **Using the book**

Instructions to students are printed like this:

Choose the correct alternative in these sentences.

Cross-referencing to relevant sections in other units is shown thus:

► See Unit 2.1 Academic Vocabulary: Nouns and Adjectives

The index on page 231 can be used to find specific information.

While every effort has been made to make the book both accurate and relevant to students' needs, improvements can always be made, and I would be glad to receive any comments or suggestions for future editions from both students and teachers.

Stephen Bailey stephen.bailey@w3z.co.uk

# **Academic Writing Quiz**

How much do you know about academic writing? Find out by doing this quiz, with a partner or by yourself.

- 1. An important difference between academic writing and other writing is that academic writing:
  - a) uses longer words
  - b) tries to be precise and unbiased
  - c) is harder to understand
- 2. Teachers frequently complain about students:
  - a) not answering the question given
  - b) not writing enough
  - c) writing in pencil
- 3. The purpose of an introduction is:
  - a) to give your aims and methods
  - b) to amuse the reader
  - c) to summarise your ideas
- 4. Making careful notes is essential for:
  - a) writing essays
  - b) revising for exams
  - c) all academic work
- 5. Paraphrasing a text means:
  - a) making it shorter and simpler
  - b) changing both vocabulary and structure
  - c) adding more detail
- 6. Paragraphs always contain:
  - a) six or more sentences
  - b) an example
  - c) a topic sentence

- 7. Proofreading means:
  - a) getting a friend to check your work
  - b) checking for minor errors
  - c) rewriting the text
- 8. Teachers expect students to adopt a critical approach to their sources:
  - a) sometimes
  - b) only at postgraduate level
  - c) always
- 9. A suitable synonym for 'a business' is:
  - a) a firm
  - b) an organisation
  - c) an outfit
- 10. 'Progress' and 'research' are both nouns. What kind of noun?
  - a) countable
  - b) uncountable
  - c) proper
- 11. An abstract is normally found:
  - a) on the back cover of books
  - b) before journal articles
  - c) in exam questions
- 12. When making notes you should always include:
  - a) your own ideas
  - b) a full reference
  - c) the date
- 13. A pie chart is used to show:
  - a) changes in time
  - b) proportion
  - c) the structure of an organisation
- 14. Acknowledgements are generally used:
  - a) to admit possible errors
  - b) to suggest more research
  - c) to thank people who helped
- 15. The conclusion to an article usually includes:
  - a) results of the study
  - b) additional data
  - c) references

# The Writing Process and Writing Skills

PART

This first part of the course provides a stepby-step guide to the entire process of academic writing. It begins by clarifying some basic vocabulary, and then explains and practises the whole sequence from understanding an essay question to proofreading the final paper. Each unit integrates this process with a key writing skill, so that for instance finding synonyms is linked to summarising and paraphrasing.

# The Writing Process Diagram

Study the flowchart below, which illustrates the stages of academic writing.

Each stage is fully explained in the relevant units.

#### START HERE **Understand title Brainstorm topic and Critically evaluate** make draft outline. and prepare possible sources schedule of and select most work. relevant. **Unit 1.2 Unit 1.2** Units 1.3 & 1.4 Write first draft Write first draft of Make notes on key points while of introduction main body from and conclusion. notes. Avoid any reading, using plagiarism. paraphrasing and summarising. Unit 1.11 Units 1.8 & 1.9 Units 1.5 & 1.6 **FINISH HERE Reread first Finalise list of Proofread entire** draft and rewrite references. text and hand it in where appendices and other on time. additional items. necessary. Unit 1.12 **Unit 1.7 Unit 1.12**

# The Writing Process | . | Writing Basics



# **Approaches to Vocabulary**

Most academic courses test students through written assignments. These tasks include coursework, which may take weeks to write, and exam answers, which often have to be completed in an hour. This unit explains:

- The purpose of academic writing
- The main features of academic texts
- The names of different writing tasks
- The format of short and longer writing tasks
- The use of paragraphs

Key vocabulary issues that face students when reading academic texts include processing new vocabulary, understanding phrases from other languages and avoiding confusion between similar words, which are all practised in this section.

## 1 Why do we write?

Academic writing allows us to share ideas, discoveries and arguments with other students and researchers in our field, all over the world. Our purpose may be:

- to **report** on a piece of research the writer has conducted
- to discuss a subject of common interest and give the writer's view
- to synthesise research done by others on a topic
- to answer a question the writer has been given or chosen

Ask a partner if they can suggest any other reasons.

• \_\_\_\_\_

## 2 What makes academic writing different from other writing genres?

- Working with a partner, name as many writing genres (e.g. poetry) as you can. Then suggest answers to the question 'What makes academic writing different from other writing genres?'
- Compare these two extracts from longer texts. What are the main differences between the two genres?
  - a) Carrying their few possessions in bags and shopping trolleys, hundreds of desperate storm victims in the Bahamas gathered at a port in Grand Abaco yesterday, hoping to get off the hurricane-blasted island amid rising frustration about the speed of the relief effort. 'It's chaos here,' said Gee Rolle, who was waiting with his wife for a boat to the capital, Nassau. 'It's not livable for nobody. Only animals can live here.'
  - b) Despite the reputation of 'engineering' as a politically innocent, technocratic kind of expertise that is above partisan wrangles, the modern engineering profession has from its inception been bound up with power-infused processes of sociospatial and material transformation. As Andrew Barry (2005:94) argues, 'far from having anti-political effects the calculations of engineers [have] had political resonances'.

Extract (a) is from a newspaper, reporting an event in vivid language and emotional phrases (desperate storm victims), and using comments from local people. Extract (b) is from an academic article, and illustrates several common features of academic writing:

- rather formal words and phrases are used to explain complex ideas: (power-infused processes of socio-spatial and material transformation)
- citation and quotation to support the writer's argument: (As Andrew Barry (2005:94) argues ...)
- tendency to use the passive: (been bound up with ...)

Although there is no fixed standard of academic writing, and the style may vary from subject to subject, academic writing is clearly very different from the style of newspapers or novels.

What other differences can you think of? Working alone or in a group, list your ideas

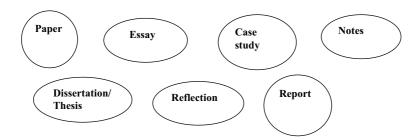
•	
•	Impersonal style - generally avoids using 'I' or 'we'
	below about academic writing.

• \_\_\_\_\_

### 3 Common types of academic writing

Look at these common types of written work produced by students.

Discuss the differences between them with a partner.



- Match definitions a-g to the types above:
  - a) The longest piece of writing normally done by a student, often for a higher degree (20,000+ words).
  - b) A general term for any extended piece of academic writing.
  - c) A description of a situation or process, often with suggestions for dealing with a problem.
  - d) The answer to a question or task set by the teacher, often on a theoretical subject.
  - e) A detailed account of a particular situation or organisation.
  - f) A piece of writing in which students critically examine how they dealt with a situation or task and what they learned from it.
  - g) A condensed summary of something read or listened to, for a student's own use.

## 4 The format of written assignments

There is no standard format for written work, but in most subjects the following sections are commonly included in shorter essays and reports (1,000–5,000 words).

Discuss the meaning of these terms with a partner and then arrange the sections in the most suitable order using the framework below:

**Appendices** 

Conclusion

Discussion

Literature review

References

Case study

Introduction

Longer papers such as dissertations and journal articles may have the following format:

Abstract List of contents List of tables
Introduction
Main body Literature review Case study Findings Discussion
Conclusion
Acknowledgements <sup>1</sup> References Appendices

In addition, books may also include:

Foreword<sup>2</sup>
Preface
Bibliography/Further reading

- Match the following definitions to terms listed above:
  - a) A short initial summary which explains the paper's purpose and main findings.
  - b) A list of all the sources the writer has mentioned in the text.

<sup>&</sup>lt;sup>1</sup> May be placed before the introduction.

<sup>&</sup>lt;sup>2</sup> Short introduction usually written by a well-known authority.

- c) A section, at the end, where additional information is included.
- d) A short section where people who have helped the writer are thanked.
- e) Part of the main body in which the views of other writers on the topic are discussed.
- f) A section where one particular example is described in detail.
- g) A preliminary part of a book in which the author may explain her reasons for writing.

#### 5 Common text features

a) Use of titles and sub-titles. The title is often short and may be more eye-catching; the subtitle tends to contain more detail:

The Engineer and the Plumber: Mediating Mumbai's Conflicting Infrastructural Imaginaries

- b) Reference to sources using citation:
  - ... while the second (Karlan and Zinman, 2009) compared borrowers and non-borrowers.
- c) The use of **abbreviations** for convenience:

Massachusetts Institute of Technology (MIT)

- d) Italics are used to show words from other languages, to highlight examples or to add emphasis:
  - ... proposals that all players prefer to the *status quo*.
- e) **Brackets** are used to give extra information or to clarify a point:
  - ... the means by which the circulation of vital substances (such as water) is achieved.
- f) **Inverted commas** are used to draw attention to a word or phrase:

Despite the reputation of 'engineering' as a politically innocent ...

- g) The use of **footnotes** or **endnotes** to give extra information. Footnotes are found at the bottom of the page, while endnotes are listed at the end of the chapter or paper.
  - ... the local Community Empowerment Network (CEN)1

## 6 Writing clear sentences

Sentences are the basic component of all types of writing. Sentences generally have a subject and a verb: